

# Breedon Aggregates Preliminary results 5 March 2013



## **Overview**

#### Peter Tom CBE

Chairman



**Results overview** 

Peter Tom

Financial review

Ian Peters

Operational review, summary, outlook Simon Vivian

Q&A



Delivering on our promises

Further improvement in EBITDA margins

▲ Value from acquisitions delivered ahead of schedule

▲ Balance sheet further strengthened



**Stay local** – easy to do business with in every location

- **Stay nimble** keep ahead of our markets : and develop new ones
- **Devolve responsibility** and decision-making to regional teams
- **Squeeze our assets** maximise return from every tonne of rock
- **Eliminate underperformance** if a plant is not performing, fix it
- Keep central overhead to a minimum
- **Don't pay rent** locate our offices in our quarries
- ▲ **Deliver value from acquisitions** always enhance earnings





PBT, EBITDA and EBITDA margin all exclude non-underlying items



## **Financial Review**

#### **Ian Peters**

**Group Finance Director** 

#### Profit & Loss 2012



	2011 £'000	2012 £'000	Variance v 2011 £'000	Variance v 2011 %
Revenue	168,888	173,457	4,569	+2.7%
EBITDA	17,063	20,183	3,120	+18.3%
Depreciation & Amortisation	(11,375)	(11,343)	32	+0.3%
Underlying Operating Profit	5,688	8,840	3,152	+55.4%
Share of Associate	659	1,033	374	+56.8%
Interest	(4,840)	(4,274)	566	+11.7%
Exceptional costs	(122)	195	317	
Profit Before Tax	1,385	5,794	4,409	+318.3%
Taxation	(186)	(507)	(321)	
Retained Profit	1,199	5,287	4,088	+341.0%
Underlying basic EPS	0.21p	0.67p	0.46p	+219.0%

### Analysis by division 2012



	2010 Proforma £'000	2011 £'000	2012 £'000	Variance v 2011 £'000	Variance v 2011 %
Revenue					
England	68,800	86,158	91,278	5,120	+5.9%
Scotland	75,000	82,730	82,179	(551)	(0.7)%
Total	143,800	168,888	173,457	4,569	+2.7%
EBITDA					
England	5,500	9,090	11,562	2,472	+27.2%
Scotland	10,200	10,316	11,345	1,029	+10.0%
Head Office	(2,000)	(2,343)	(2,724)	(381)	(16.3)%
Group Total (pre Associate)	13,700	17,063	20,183	3,120	+18.3%
EBITDA Margin	9.5%	10.1%	11.6%	+1.5%	



	2010 '000 tonnes	2011 '000 tonnes	2012 '000 tonnes	Variance v 2011 %
England	1,947.5	2,022.9	1,880.8	(7.0)%
England (C&G)	-	198.9	438.2	n/a
Scotland	1,667.6	1,878.8	1,972.0	+5.0%
Aggregates	3,615.1	4,100.6	4,291.0	+4.6%
England	735.7	867.8	761.0	(12.3)%
Scotland	467.6	510.6	441.0	(13.6)%
Asphalt	1,203.3	1,378.4	1,202.0	(12.8)%
England	99.2	124.9	99.0	(20.7)%
England (C&G, NRMX)		76.6	167.0	n/a
Scotland	171.0	206.0	215.0	+4.4%
Concrete ('000m3)	270.2	407.5	481.0	+18.0%

### **Closing Balance Sheet : December 2012**



	2010 Dec £'000	2011 Dec £'000	2012 Dec £'000
Tangible Fixed Assets	146,816	151,984	144,895
Investments	1,070	792	887
Goodwill arising on Breedon and NRMX	1,449	1,449	2,143
Intangible Assets	341	199	152
Total Non-Current Assets	149,676	154,424	148,077
Current Assets	36,878	43,477	49,547
Creditors Less than One Year	(34,889)	(41,769)	(35,974)
Net Current Assets	1,989	1,708	13,573
Creditors Greater than One Year	(94,834)	(97,100)	(82,301)
Net Assets	56,831	59,032	79,349



	2011 £'000	2012 £'000		2011 £'000	2012 £'000
Profit before Interest and Tax	6,225	10,068	Interest Paid	(4,588)	(4,102)
Income from associate	(659)	(1,033)	Taxation	(2)	-
Gain on bargain purchase & asset sales	(1,489)	(1,084)	Dividends Received / (Paid)	877	938
Depreciation and amortisation	11,537	11,390	Investment in Fixed Assets	(7,094)	(8,479)
Equity settled incentives	213	359	Acquisitions	(9,770)	(1,546)
Movement in Inventories	(479)	111	Disposal Proceeds	3,158	6,204
Movement in Receivables	(8,665)	(1,421)	Cashflow before Financing	(4,638)	7,513
Movement in Payables	6,564	(2,982)	Equity Raised	840	14,747
Movement in Provisions	(466)	(910)	Debt Repaid / New Loans	5,861	(8,733)
			HP Capital Repayments	(5,953)	(6,285)
Cash Generated from Operating Activities	12,781	14,498	Net Cashflow	(3,890)	7,242

## Analysis of net debt : December 2012



	Dec 2010 £'m	Dec 2011 £'m	Dec 2012 £'m
Term Loans	67.0	72.6	62.8
Bank overdrafts	1.6	3.1	-
Cash	(3.2)	(0.9)	(5.0)
Bank Debt	65.4	74.8	57.8
Finance Leases (over 1 year)	21.4	16.3	11.5
Finance leases (less than 1 year)	5.5	5.1	4.8
Finance Leases	26.9	21.4	16.3
Net Debt	92.3	96.2	74.1
Multiple of EBITDA	6.7x	5.6x	3.7x



## **Operational Review**

### **Simon Vivian**

**Group Chief Executive** 



- Economic recovery postponed again
- Demand at lowest levels in living memory: consumption of primary aggregates down 50pc from 1989 peak
- Poor weather: record rainfall in Q2
- No uplift in infrastructure spending
- Extended holidays during Jubilee and Olympics



▲ Unit closures, layoffs and profit warnings across the industry



- ▲ EBITDA margin up 1.5 points : underlying profitability up in both divisions
- Performances from acquisitions ahead of expectations
- ▲ 1stMix profitable within first 6 months : growing well
- ▲ Significant improvements in health & safety : accidents cut by 50%
- Success in new markets : renewable energy (Scotland), agriculture (England)
- ▲ Key investment projects completed : capex still well below depreciation
- ▲ £6.2m surplus land & equipment sold in 2012 : on target to achieve £20m by 2015
- ▲ Debt reduced to £74.1m
- Post year-end : purchase from Cemex of 3mt of dormant sand & gravel reserves at St Michaels – opening Q2 2013



5%

Breedon Aggregates England

ISTATI

HYMDX.

15TMIX

1STMIX

The Oliver and Div

BRIEDON

RETRO MAD

SF56 DDX

DAF

### **England – Summary financials**



	2011 £'000	2012 £'000	Variance %
Turnover	86,158	91,278	+5.9%
EBITDA	9,090	11,562	+27.2%
Operating Profit	3,830	6,021	+57.2%
EBITDA Margin	10.6%	12.7%	+2.1%
Operating margin	4.4%	6.6%	+2.2%



- ▲ C&G successfully integrated EBITDA target achieved 4 years early
- 1stMix launched moved into profit in Q4
- Nottingham Readymix performing well

# **England: achievements**

- Good cost control and improved pricing
- Underperforming units turned around (Corby, Leinthall, Mansfield)
- New planning consents at Shropham and South Witham
- Continued reduction in purchasing costs
- C&G restructuring completed
- ▲ Core vehicle fleet (exc C&G) reduced from 40 to 26
  - 50%+ of fleet now owner-drivers
- 1stMix in profit within 6 months
- Major new business won:
  - A53, A41
  - Tesco, West Bromwich
  - Sainsbury's, Mansfield
  - Derbyshire County Council









#### Leaton

Volume +11% Revenue +34% EBITDA +53%

#### Corby

Volume +1% Revenue +17% EBITDA +109%

## Leinthall

Volume +32% Revenue +74% EBITDA +402%

- Selective selling, broad customer base
- Focus on margin-enhancing work, early recovery of hydrocarbon increases
- Focus on local markets, easy to do business with, commercially agile
- Production efficiencies from capital projects, proactive maintenance
- Reshaping of teams
- Continual drive on "every little helps"
- Reshaping of haulage fleets

# **England: priorities for 2013**



- Continued focus on margin improvements
- ▲ Deliver benefits of capital investment at Cloud Hill and Leaton
- Maintain tight control of operating costs and procurement of cement and bitumen
- Target further improvement in customer service levels
- Build on successful launch of 1stMix
- Identify greenfield opportunities to further develop aggregates, asphalt and readymix








### **Scotland – Summary financials**



	2011 £'000	2012 £'000	Variance %
Turnover	82,730	82,179	-0.7%
EBITDA	10,316	11,345	+10.0%
Operating Profit	4,213	5,548	+31.7%
EBITDA Margin	12.5%	13.8%	+1.3%
Operating margin	5.1%	6.8%	+1.7%



- Successful launch of MCS JV
  - focused on supplying buoyant wind farm developments
- Rothes Glen sand & gravel quarry performing ahead of expectations
- New asphalt plant at Peterhead
- BEAR JV secured new 5-year maintenance contract in NW Scotland

# **Scotland: achievements**

- ▲ Good cost control, lower input costs and strong pricing
- Contracting ahead of expectations
- BEAR Scotland and Alba ahead of expectations
  - new NW maintenance contract will secure long term supplies
- Strong performance from Rothes Glen acquisition
- Ethiebeaton quarry extension: +9m tonnes of reserves
- ▲ Highly successful maiden performance from MCS
  - Calliacher wind farm, Lochailort Fish Farm, Nigg Energy Park
- Key capital projects underway
  - increased capacity at Stirlinghill and Orrock
- ▲ Major new business won:
  - Fife ITS, M90
  - Trump Golf project
  - Edinburgh Tram







## **Scotland: purchase of St Michaels**

Sand and gravel reserves near Strathburn, Fife 3m tonnes consented reserves, 2m unconsented Operations scheduled to commence April 2013



- Commence operations at St Michaels in Q2
- Secure further procurement efficiencies
- Further growth at Mobile Concrete Solutions
- Continuing refreshment/improved efficiency of fleet
- Additional cost-control and mitigation measures
- Deliver efficiency benefits
  - from recent capital investments





## Outlook



- Economic outlook still uncertain, but some signs of optimism
  - several construction projects approved in 2011 coming on stream
- MPA/CPA forecast lower output & volumes again in 2013, prior to recovery in 2014
- Changed industry landscape post merger of Tarmac & Lafarge and creation of Hope Construction Materials
  - possible short-term opportunity for Breedon
- Energy costs rising again : bitumen price increase of £30/tonne notified from 1 March with possible further increase in April
- Several potential acquisitions under consideration : some at advanced stages of negotiation
- Slow start to year due to poor weather, but further progress expected in 2013

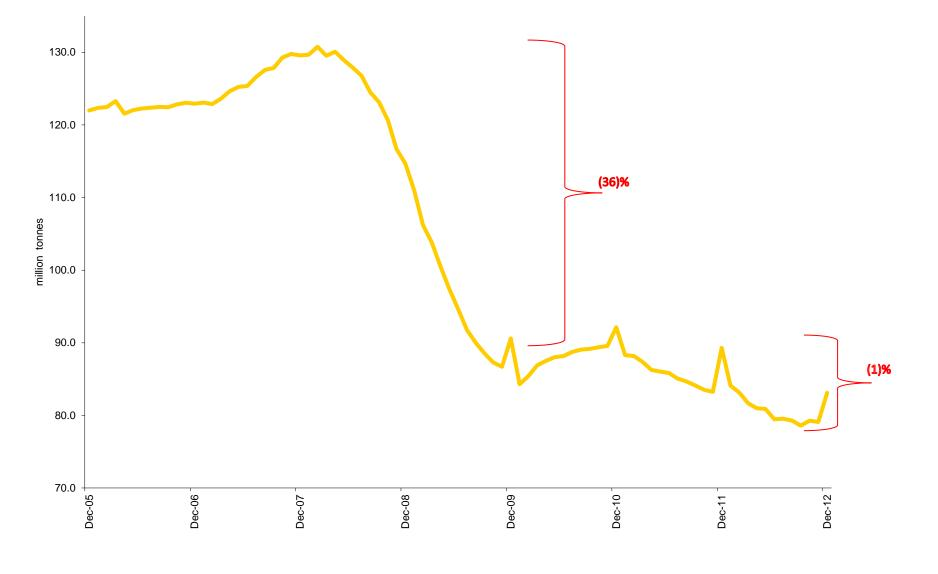


# **Appendix**

**MPA volumes** 

#### MPA crushed rock volumes – moving annual trend

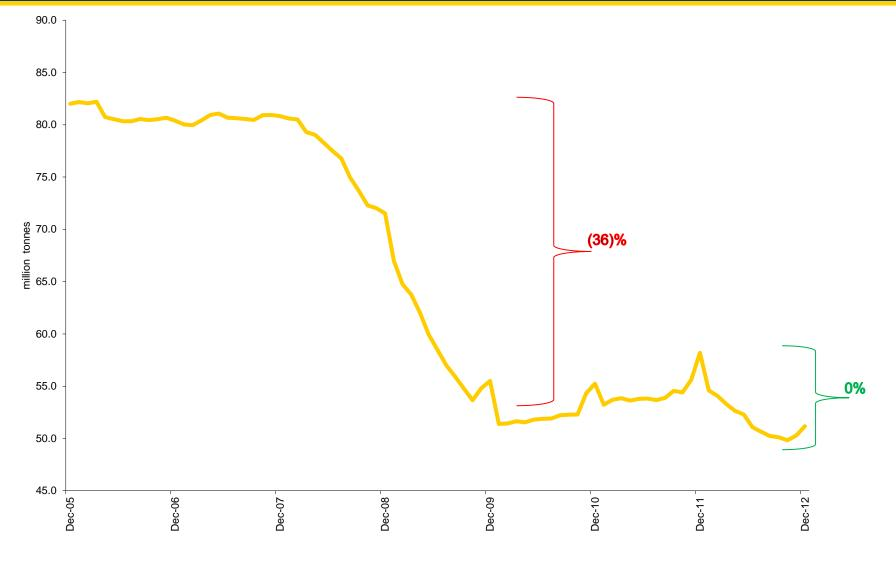




Crushed Rock MAT actual

#### MPA sand & gravel volumes – moving annual trend

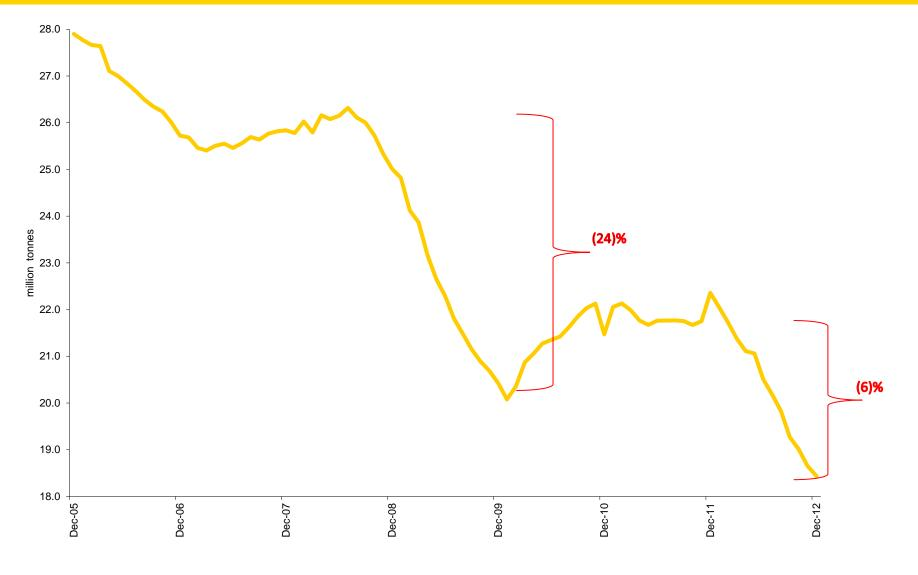




Sand & Gravel MAT actual

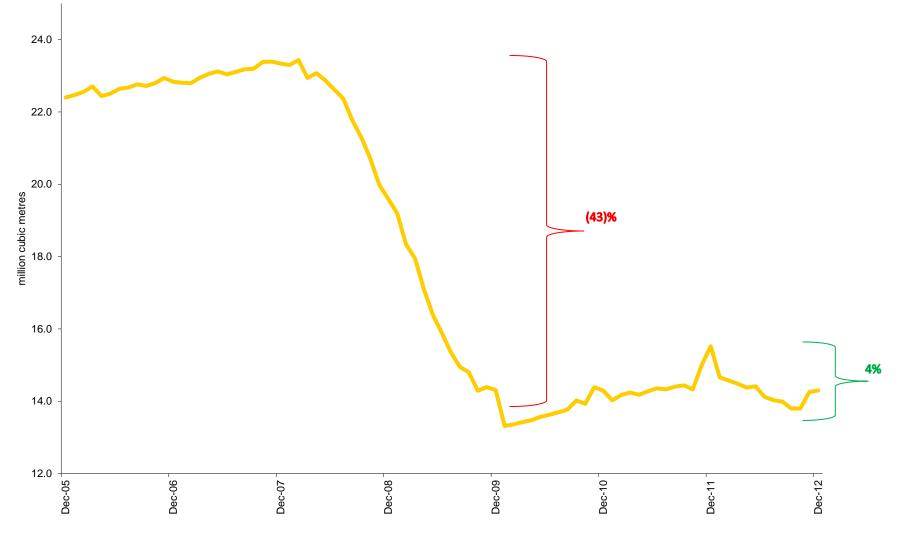
#### MPA asphalt volumes – moving annual trend





-Asphalt MAT actual





Readymix concrete MAT actual